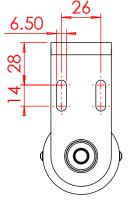
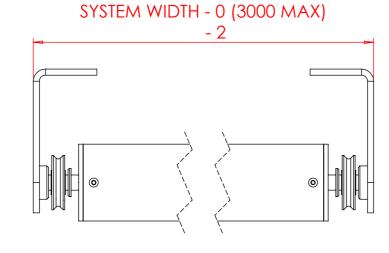
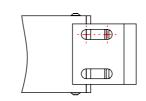
TOP FIX BRACKET FOR CURVED TYPE SYSTEMS USE RELIEVING ROLLER WITH PULLEY.





SIDE VIEW

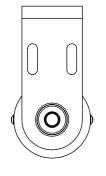


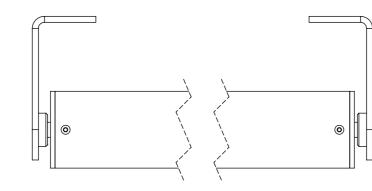


TOP VIEW

DIMENSIONS STATED IN IMAGES ABOVE ARE EQUIVELENT TO IMAGES BELOW

TOP FIX BRACKET FOR HORIZONTAL TYPE SYSTEMS USE RELIEVING ROLLER WITHOUT PULLEY







П

TOP VIEW



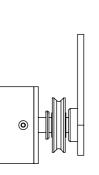
RELIEVING ROLLERS TO BE USED WHEN SYSTEM IS 3M AND ABOVE RELIEVING ROLLER TO BE USED WITH CURVED/ NON LINEAR SYSTEMS.

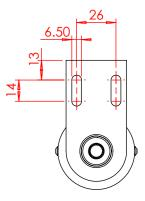
THIRD ANGLE PROJECTION		This drawing is copyright and the exclusive property of GUTHRIE DOUGLAS GROUP LTD., and must not be copied, used or exhibited without prior written consent.	Customer			TESS SYSTEMS	Product Group SOLAR		Item No. N/A
		Guthrie Douglas	Material	Scale 1:1	Size A3	Ø50MM RELIEVING ROLLER	Drawn eng.trainee DRG.NO:	Date Checke 29-07-2013 Ashley.	
IF IN DOUBT ASK GENERAL TOLERANC ALL DIMNS.IN mm	DO NOT SCALE ES TO ISO2768-m DRAWN TO BS308	12 Heathcote Way, Heathcote Industrial Estate, Warwick CV34 6TE, UK Tel : (01926) 310850 Fax : (01926) 832914	Surface Finish	Special		INSTALLATION	GDP24370 / 02 SHEET 1 OF 1 SHEETS		02



PRODUCTION	APPROVED FOR PRODUCTION
PURCHASING	APPROVED FOR PURCHASING
SALES	NO
MARKETING	NO

SIDE FIX BRACKET FOR CURVED TYPE SYSTEMS USE RELIEVING ROLLER WITH PULLEY





SIDE FIX BRACKET FOR HORIZONTAL TYPE SYSTEMS **USE RELIEVING ROLLER WITHOUT PULLEY**



EVENLY SPACE RELIEVING ROLLERS ALONG HORIZONTAL SYSTEMS.