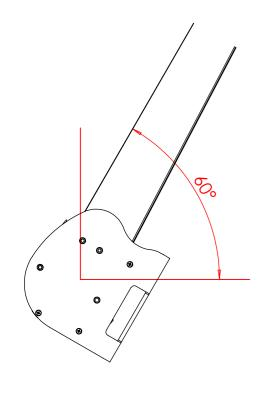
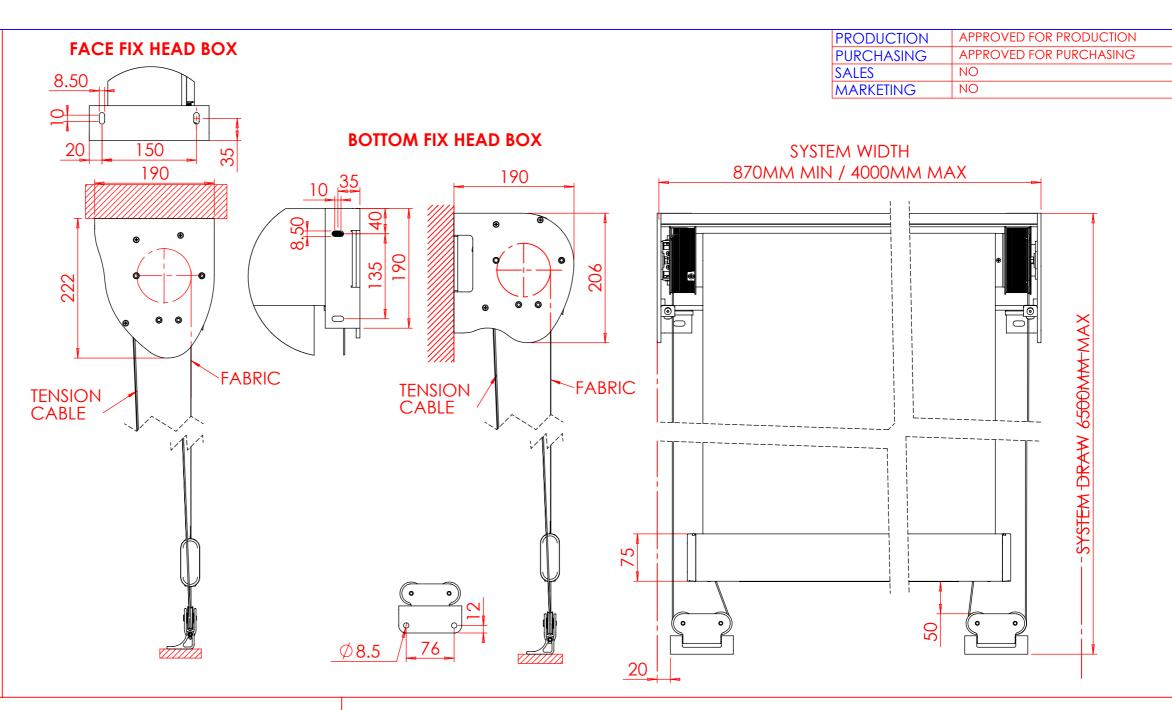
### **ADDITIONAL DRAINAGE HOLES**

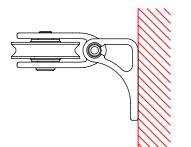
IF SYSTEM IS INSTALLED AS PER DIAGRAM >60° FROM HORIZONTAL DRAINAGE HOLES ARE REQUIRED

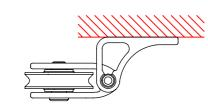
SEE ORDER SHEET





# PIVOTING RETURN PULLEY POSSIBLE FIXING OPTIONS







## **HEMBAR END CAP**





FIXINGS NOT SUPPLIED (ALL FIXING HOLES TO SUIT M8 FASTENERS)

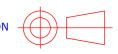
#### NOTE:

WHEN SYSTEM DRAW EXCEEDS 3 METRES
RELIEVING ROLLERS ARE REQUIRED.

Ø 50MM STANDARD

Ø 70MM ROLLERS USED FOR CURVED /
PITCHED PROFILES AND SYSTEMS > 3M WIDE

THIRD ANGLE PROJECTION



This drawing is copyright and the exclusive property of GUTHRIE DOUGLAS GROUP LTD., and must not be copied, used or exhibited without prior written consent.

## **Guthrie Douglas**

12 Heathcote Way, Heathcote Industrial Estate, Warwick CV34 6TE, UK Tel: (01926) 310850 Fax: (01926) 832914 Customer

aterial	Scale	Size
	1:6	A3
ırface Finish	Special	

TESS SYSTEMS

RELIEVING ROLLERS

INSTALLATION DRAWING

Product Group			Item No.
SOLAR			N/A
Drawn shley.smith	Date 10-08-2017	Checked ashley.smith	Date 17-08-2017
DRG.NO:		,,,,,,,,,,,,,,,,,,,,,,,,,,,,,,,,,,,,,,,	
CDD2E20C I 01			

GDP25286 / 01 SHEET 1 OF 1 SHEETS

REMOVE ALL SHARP EDGES

IF IN DOUBT ASK DO NOT SCALE

IF IN DOUBT ASK DO NOT SCALE

GENERAL TOLERANCES TO ISO2768-m

ALL DIMNS.IN mm DRAWN TO BS308

TESS 400